

ST. LAWRENCE HIGH SCHOOL



A JESUIT CHRISTIAN MINORITY INSTITUTION 27, BALLYGUNGE CIRCULAR ROAD

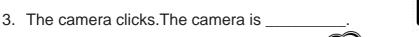
Worksheet - 6 TOPIC: DOING WORDS 2ND TERM

Subject: English Grammar Class: 1 09.05.2020

FORM	END OF THE VERB - ING		
Rule 1:	A Consonant + -E	Delete The -E And Add -Ing	
	Smile	Smiling	
	Write	Writing	
	Sneeze	Sneezing	
Rule 2:	One Vowel + One Consonant	Double The Consonant And Add – Ing	
	Sit	Sitting	
	Run	Running	
	Plan	Planning	
	Cry	Crying (W, X, And Y MUST NOT BE DOUBLED)	
Rule 3:	Two Vowel + One Consonant	Add – Ing DO NOT Double The Consonant	
	Read	Reading	
	Rain	Raining	
	Dream	Dreaming	
Rule 4:	Two Consonant	Add – Ing DO NOT Double The Consonant	
	Stand	Standing	
	Push	Pushing	

A. Look at the pictures and answer the sentences below by adding 'ing' to the action words below:

1.	The wind blows.The wind is		
2.	The boy jumps. He is	·	

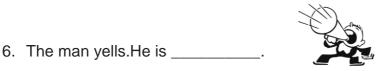




4. The rain falls. The rain is _____.



5. The man kicks the ball. He is _____the ball.



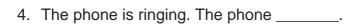
B. Look at the pictures and fill in the blanks below:

1. The duck is quacking. The duck _____.




2. The kid is yawning. He _____.

3. The koala is climbing. The koala _____.



5. The ostrich is walking. The ostrich _____.



Running	Wood	Taking	Snoring	Picking	Phone
Writing	Making	Lake	Dressing	Toy	Clicking
Wrist	Banging	Hanging	Drums	Chasing	Finishing

C. Read the words and colour the boxes with doing words in it:

D. Read the sentences. Write the naming words and doing words from each sentence in the boxes below:

- 1. The wind is blowing.
- 2. The boy is jumping.
- 3. The bees are buzzing.
- 4. The jet is flying.
- 5. The rain is falling.
- 6. The lion is roaring.

NAMING WORDS	ACTION WORDS

Michelle Ann Alphonso